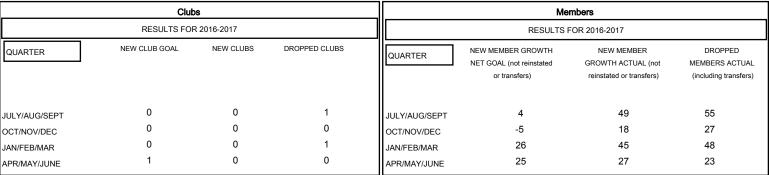


## MONTHLY MEMBERSHIP PROGRESS REPORT

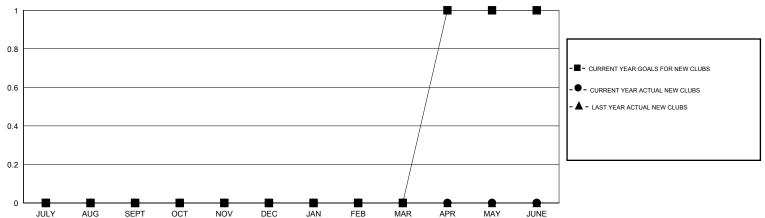
District 26 M4

Results as of: 5/31/2017

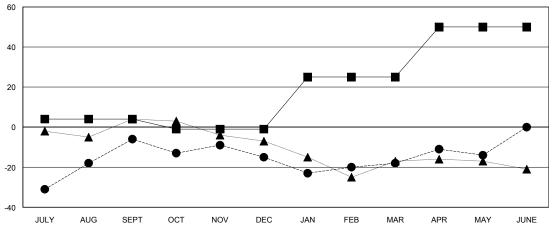
## GMT: HAL GRIFFIN LOCATION MISSOURI GMT CA



## GOALS AND ACTUAL NEW CLUBS CUMULATIVE



## GOALS AND ACTUAL MEMBERS CUMULATIVE



-■- NEW MEMBER GROWTH NET GOAL	
- ● - NEW MEMBER GROWTH ACTUAL	
- ▲ - LAST YEAR MEMBERSHIP ACTUAL	

DROPPED CLUBS: 2	
DROPPED MEMBERS	
DECEASED	16
CLUB CANCELLED	5
OTHER	131
TOTAL	152

37 CLUBS OF 60 ADDED 1 OR MORE	GENDER DISTRIBUTION	
NEW MEMBERS	MALE FEMALE	1,012 (76.20%) 316 (23.80%)
	TOTAL FAMILY UNIT MEMBERS	

CLICK HERE FOR CUMULATIVE

MEMBERSHIP DATA

TOTAL FAMILY UNIT MEMBERS 212

FAMILY MEMBERS PAYING HALF 108

DUES